

# MICROFLEX® ADVANCE®

THE INVISIBLE AUDIO SOLUTION FOR AV CONFERENCING





## SOUND AFFECTS by Julian Treasure

Sound impacts on every aspect of our lives, from health and wellbeing to learning, working, sleeping and our relationships at home and in the workplace.

> In many ways our sense of hearing is more sophisticated than our sense of sight. We see only what is in front of us, but we hear sounds coming from all around us. Hearing is our primary warning sense, so sound goes very deep, very fast.

Sound affects us in four key ways:

PHYSICALLY. Sudden noises trigger the release of brain chemicals that prepare us to fight or flee; peaceful sounds like surf or rain slow down our heart rate and breathing.

**PSYCHOLOGICALLY.** Music can change our mood; birdsong tends to make us feel secure.

**COGNITIVELY.** Most humans have bandwidth for just 1.6 conversations, so our ability to think is greatly affected by other sounds that are present – especially other people's conversations.

**BEHAVIORALLY.** Sound affects our buying patterns: inappropriate retail soundscapes can reduce sales by up to 28%.

Office work involves collaboration, for which open plan offices are entirely suitable. But it also involves concentration, contemplation and communication, and sadly the typical office soundscape often compromises our ability to do these things. In communication, the signal (speech or other sounds that we want to hear) is often hard to extract from the noise (other people talking, phones ringing, and other unwanted sound).

The solution is to design soundscapes that work for us instead of against us, based on four building blocks: THE RIGHT SOUND SYSTEM: GOOD ACOUSTICS: A sound system that is incorrectly Surfaces and furnishings specified, inadequately budgeted, should include soft, poorly installed, and badly calibrated absorbent materials to will be a constant source of frustration reduce the amount of to everyone who uses it. Many users sound that reflects back spend valuable time at the start of into the room. a conference trying to make complex equipment work. APPROPRIATE CONTENT: MINIMAL NOISE: Whatever sound is added to the environment should Generally, a background noise level enhance people's wellbeing, between 45 and 55 dB SPL is effectiveness and happiness. appropriate for an office. If it's too quiet, nearby conversations become distracting. If it's too loud, people become stressed and sick, and communication is compromised. While most modern communication platforms are designed to let us exchange text, images, or video, our voice is the most powerful interface that we have. The synchronous, sonorous, rhythmic capabilities of the human voice deliver information efficiently and naturally. Making

that anyone can do.

a compelling video requires one to acquire significant

technical skill; making a compelling speech is something



# IN A/V, THE 'A' COMES FIRST

Videoconferencing has become an essential tool for business communication. But it's easy to forget that the majority of the content is actually carried by the audio, not the video. If the camera fails during a videoconference, the meeting can go on virtually unimpeded. But if the audio fails, the meeting stops.

In business meetings, the voice does most of the work and we make decisions based on what we hear. Poor sound deprives us of valuable information and makes our brain work harder to compensate. After a while, we experience fatigue, and we struggle to pay attention.

Shure believes that good sound directly contributes to the well being, productivity, creativity, and connectedness of people in the workplace – and that room designers do not have to choose between sound and style.

Our mission is to develop audio tools that capture the voice naturally, fit harmoniously with the room's appearance, and make it effortless to connect people. Microflex Advance is a new series of audio products that uses advanced technology to provide outstanding sound quality, flexibility, and usability without compromising the appearance of the room.



# ELEGANT DESIGN. ELOQUENT PERFORMANCE.

Introducing Microflex® Advance™ networked array microphones: versatile and elegant AV conferencing solutions that discreetly and precisely capture the richness of the human voice.

Shure Microflex Advance array microphones feature patent-pending new technologies that fundamentally change voice coverage and capture in AV conferencing environments.

Microflex Advance **Ceiling Arrays** provide configurable and invisible coverage from above for rooms of any size, shape or application.

Microflex Advance **Table Arrays** provide versatile and adjustable coverage areas in elegant, low-profile tabletop solutions.

Both feature new Shure software tools that enable AV conference room designers to be more creative and conference managers to be more productive.

## WHY SHOULD YOU LISTEN?

CEO

Your team members are more productive when communication with their co-workers and customers — down the hall or across the globe — is natural and effortless. With Microflex Advance, they spend more time working and less time making things work.

# SYSTEM DESIGNER & INTEGRATOR

Microflex Advance leverages the power of Shure IntelliMix and Dante digital audio networking to make design, installation, and configuration simple and straightforward. Increased efficiency lets you deliver a great A/V system much faster.

# ARCHITECT & INTERIOR DESIGNER

Architects and Interior Designers are called on to create spaces that are visually stunning without sacrificing sound quality. With Microflex Advance, you can give clients the style that they want and the sound quality that they need.

## USER

Microflex Advance allows users to focus on doing their best work. Hearing and being heard and understood clearly makes users more productive and creative.

# ADMINISTRATOR & IT MANAGER

Microflex Advance digital audio signals seamlessly co-exist on the same network with typical office data and applications without impacting network speed or performance

# CFO & FINANCE TEAM

Microflex Advance is a cost-effective audio solution. It covers multiple people in a variety of seating layouts, and eliminates the need for separate audio equipment for audio-only and videoconferencing applications.

## ULTIMATE AV FLEXIBILITY.

Ceiling Arrays use Steerable Coverage™ technology to position pick-up areas throughout a room with coverage more precise than shotgun microphones.

## Configurable Coverage

Configure up to eight pick-up patterns in three dimensions and adjust them for uniform acoustic performance throughout the room. Each Ceiling Array lobe can be steered toward a participant using the Auto Configuration mode in the control software for quick audio setup and capture.

## Flexible Networking

Mix, route and manage the signals from up to eight coverage areas as discrete channels on a Dante network over a single Ethernet cable. An individual automix channel provides added flexibility.

## Workflow Efficiency


The microphone includes nine templates to speed initial set-up and ten presets for importing or exporting array configurations between multiple arrays and/or PCs.

## Digital Signal Processing

Microflex® Advance™ Ceiling arrays feature the new Shure IntelliMix® DSP Suite (see page 13) for precise coverage settings, automatic mixing and equalization, and echo reduction (page 13).

## Elegant Modern Design

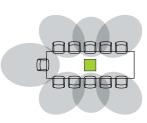
Seamlessly integrate arrays within room designs via flush mounting (standard tile dimensions), pole or suspension mounts.



Microflex Advance MXA910 Ceiling Array Microphone

## Application Profile

where no visible microphones on the work surface height of approx. 3 meters with seated is the preference. This microphone is configured talkers, the recommended coverage to capture seven discrete listening areas with diameter is approx. 9 meters. coverage for an 11-seat meeting.



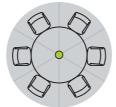
Coverage Map

1 Rectangular Table 7 Coverage Areas

#### Application Profile

tered table is preferred.

the number of attendees varies and an unclut- pants in six discrete listening areas with three bi-directional microphone patterns.



Coverage Map 6 Chairs | 1 Round Table 3 Bi-Directional Patterns

## AGILE TABLETOP PERFORMANCE.

Table Array microphones use Steerable Coverage™ technology to capture pristine audio around conferencing tables of different sizes, shapes and uses.

## Configurable Coverage

Set the coverage geometry for up to four areas in 15° increments, and specify the polar pattern for each configuration including cardioid, supercardioid, hypercardiod, omnidirectional, bi-directional and a unique patent pending toroid pattern.

## Flexible Networking

Mix, route and manage the signals from up to four coverage areas as discrete channels on a Dante network over a single Ethernet cable. An individual automix channel provides added flexibility.

#### Mute Controls

Program the touch-sensitive mute button for toggle, push-to-mute, push-to-talk or disable settings to send controls to external devices.

## LED Displays

The configurable multi-colored LED light ring shows the mute status of the microphone in use and displays lighted segments to confirm coverage areas and automix settings.

Specify one of 8 LED colors to communicate microphone mute



**Exclusive Toroid Pattern** Optimizes the voices of seated or standing participants and rejects overhead noise from projectors or other sources.



## SIMPLY SMARTER SOLUTIONS.

Both arrays include the Shure IntelliMix® DSP Suite, an expanded toolset of proprietary DSP tools that optimize voice quality by reducing room noise and improving speech intelligibility.

### Shure IntelliMix® DSP Suite

### Steerable Coverage™

Configure and control incredibly accurate polar patterns captured from participants in any location of a meeting space. Preconfigured templates in the control software simplify setup.

## Parametric Equalization (PEQ)

distributed (per channel) AEC.

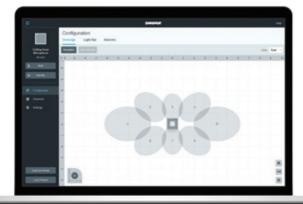
Echo Reduction (Ceiling Array only)

The advanced signal processing helps to reduce echo and is most beneficial for systems without

Each Ceiling Array and ANI4 channel features a 4-band PEQ for the precise control of sound, while Table Arrays feature a 4-band PEQ that is assignable to any channel including the Automatic Mixer output channel.

#### Automatic Mixing

Increases presence and reduces noise pickup and transmission. This yields improved clarity, intelligibility and seamless interaction between conference sites.



Both array microphones and the ANI4s feature browser-based tools that make it easy to remotely monitor and control microphones, configure capture areas using convenient templates, set polar pattern preferences and specify mixing and routing preferences.



#### Rich Third-Party Controls

ferencing processors, video conferencing codecs, and PC-based conferencing.

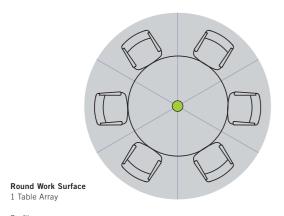
Both microphones work seamlessly with audio congramming Interface) for versatile integration and control of muting, presets, LED states and other settings via third-party control systems.



## APPLICATION FLEXIBILITY.

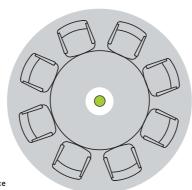
Match single or multiple arrays to the AV conferencing needs of rooms of any size, configuration or activity: formal presentations, intimate discussions, distance learning or collaborative work.

## Table Array Coverage Maps



Profile 6 Chairs 1 Round Table

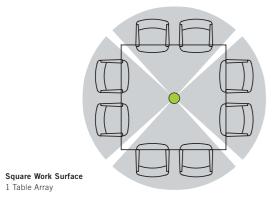
3 Bi-Directional Patterns



Round Work Surface 1 Table Array

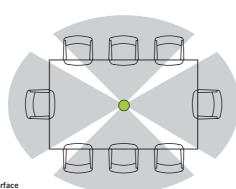
8 Chairs

1 Round Table 1 Toroid Pattern



8 Chairs 1 Square Table

4 Supercardioid Patterns

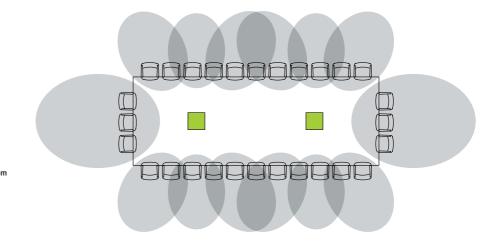


Rectangle Work Surface 1 Table Array

1 Rectangular Table

1 Bi-Directional Pattern 2 Cardioid Patterns

## Ceiling Array Coverage Maps\*



Large Conference Room 2 Ceiling Arrays

28 Chairs

1 Rectangular Table

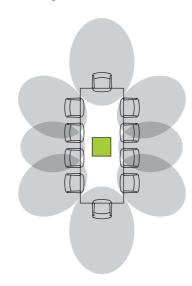
#### 14 Coverage Areas

#### Medium Conference Room 1 Ceiling Array

Profile 10 Chairs

1 Rectangular Table

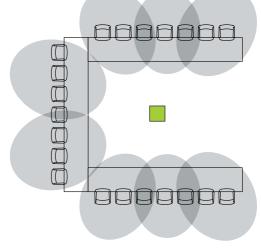
#### 8 Coverage Areas



#### Multi-Purpose Room | Conference Setup 1 Ceiling Array

Profile 21 Chairs 3 Rectangular Tables

#### 8 Coverage Areas

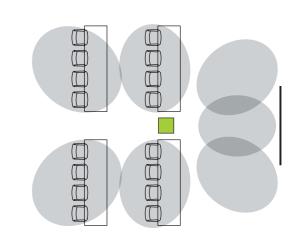


#### Multi-Purpose Room I Classroom Setup

1 Ceiling Array

16 Chairs 4 Rectangular Tables

7 Coverage Areas



\* Coverage Capabilities
Installed at a height of 3 meters (ten feet),
Ceiling Arrays capture audio from seated participants to a recommended area of 9 meters
(30 feet) in diameter, meeting the STIPA "A"
intelligibility rating. \*\*
Note: Ceiling Arrays are capable of picking up
participants beyond 9 meters (30 feet).

\*\*Room conditions: RT60 (reverb time) = 500 ms @ 1kHz, weighted room nois = 40dBSPL(A). IEC-602682-16.

## SHURE NETWORK SYSTEMS

## Microflex® Advance™ MXA

Both new Microflex Advance array microphones are fully digital for networked set-up, management and control on Dante™ networks.

#### **Both Arrays Feature**

- Shure Intellimix® DSP Suite
- Single Ethernet Cable Connectivity
- Dante Audio Networking
- Software-based ConfigurationTemplates
- 10 Configuration Presets
- Browser-based Remote Control
- Third-party Control String APIs
- Commshield® RF Immunity
- Black, White & Aluminum Finishes

#### Networkable Microphones

Ceiling Array Microphone | MXA910 Table Array Microphone | MXA310



Connectivity Dante™ PoE





# **⊘**Dante

Dante Audio Networking enables delivery of lowlatency, multi-channel, uncompressed digital audio over a standard Ethernet network.

## Audio Network Interfaces

New ANI4IN and ANI4OUT devices can bring up to four wired microphones onto or from a Dante network for easy audio routing and browser-based connectivity.

- Browser-based Remote Control
- Logic Pin State Settings (ANI4IN-BLOCK)
- Hardware Status LEDs
- Third-party Control System Compatible
- XLR and Block Connectivity Power over Ethernet (PoE)
- Audio Summing
- Per Channel 4-Band Parametric Equalization



#### ANI: Inputs

4-Channel Dante™ Mic/Line Audio Network Interface with XLR or Block Inputs



#### Common LED signals for ANI Input & Output devices

with XLR or Block Outputs



## Dante Enabled & Compatible Microphones

## Microflex® Wireless

#### MXW

Microflex Wireless systems include digital network compatible transceivers and charging stations.



#### Networkable Wireless Systems

Networked Charging Stations | MXWNCS2 / MXWNCS4 / MXWNCS8 2-, 4- and 8-Channel Access Point Transceivers MXWAPT2 / MXWAPT4 / MXWAPT8



Connectivity Dante™ PoE

### Microflex®

#### ΜX

New ANI converters configure MX wired microphones for Dante digital networking.







#### Network Compatible Microphones

Low Profile Boundary Microphone I MX395 Multi-Element Boundary Microphone I MX396 Boundary Microphone | MX392B/E





Connectivity XLR / Block





## Networking Devices

Existing Shure Dante-compatible interface devices can provide network connectivity for any Microflex Advance conferencing solution.



#### Microflex Wireless

4- and 8-Channel Audio Network Interfaces MXWANI4 / MXWANI8



8-Channel Digital Intellimix® Automatic Mixer SCM820 provides Dante connectivity and versatile configuration options. Architectural Details **Expressive Finishes** 





Suspension mount



VESA-format pole mount



Flush mount installation




Aluminium



White

Ceiling and Table Array microphones are available in black, white and aluminum finishes to match room aesthetics or the finishes of other AV system components. Ceiling Array mics can also be painted.









## Installation Solutions

Audio Network Interface units are 1/3 rack mountable and can also be mounted under-the-table or on a wall. Table Array microphones also feature through-the-table mounting kits.



### **ANI Bracket**

Mounts a single Mic/Line ANI under a table or on a wall (included).

#### Available ANI Bracket

CRT1 | Mounts up to 3 ANIs under a table, on a wall, or in a rack.

#### Table Array Mounting

Table Arrays include cable management solutions for on-the-table or through-the-table applications.

#### Shure Around The World

## Global & Regional Headquarters

#### United States, Canada, Latin America, Caribbean:

Shure Incorporated 5800 West Touhy Avenue Niles, IL 60714-4608 USA

Phone: +1 847-600-2000 Fax: +1 847-600-1212 (USA) Fax: +1 847-600-6446 Email: info@shure.com

\_\_\_\_\_\_

www.shure.com

#### Europe, Middle East, Africa:

Shure Europe GmbH Jakob-Dieffenbacher-Str. 12, 75031 Eppingen, Germany

Phone: +49-7262-92490 Fax: +49-7262-9249114 Email: info@shure.de

www.shure.eu

#### Asia, Pacific:

Shure Asia Limited 22/F, 625 King's Road North Point, Island East, Hong Kong

Phone: +852-2893-4290

Fax: +852-2893-4055 Email: info@shure.com.hk

www.shure.com/asia

#### **Branch Office Locations**

#### United States, Canada, Latin America, Caribbean:

Mexico, Juarez United States, FL, Miami United States, IL, Wheeling

#### Europe, Middle East, Africa:

Austria, Weer
Belgium, Diegem
Denmark, Copenhagen
Netherlands, Culemborg
Russia, Moscow
Switzerland, Wettingen
United Arab Emirates, Dubai
United Kingdom, Waltham Abbey

#### Asia, Pacific:

China, Beijing – Shanghai – Suzhou Japan, Tokyo Singapore Thailand, Bangkok



